Humberstone Neighbourhood Housing Office Information Pack

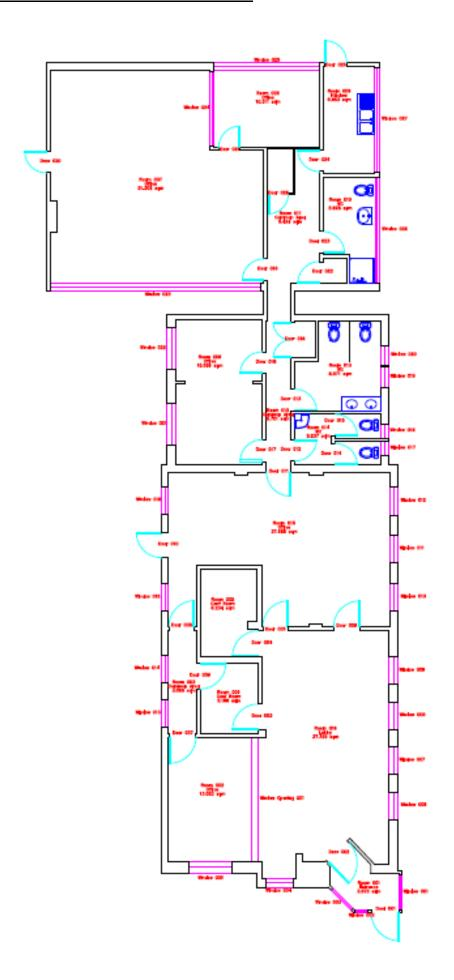


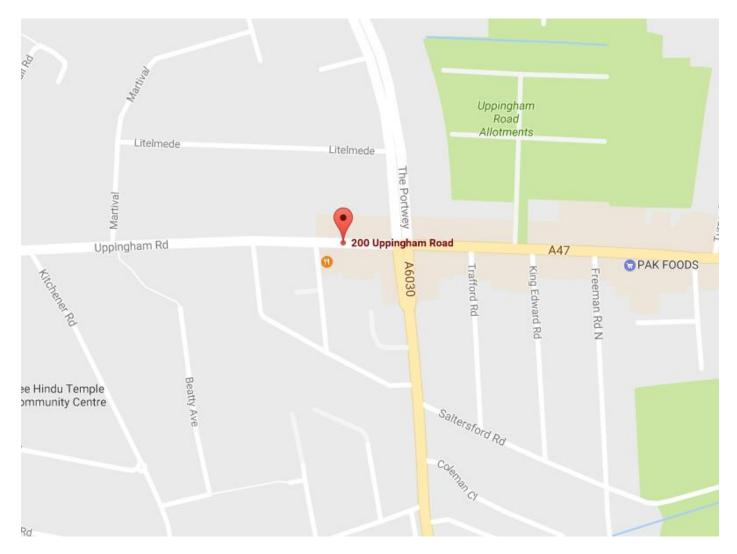
200 Uppingham Road, Leicester, LE5 0QG

Opening Times

	Current Staffed hours
Monday	08:45 - 16:30
Tuesday	08:45 - 16:30
Wednesday	08:45 - 16:30
Thursday	08:45 - 16:30
Friday	08:45 – 16:00
Saturday	Closed
Sunday	Closed

Floor Plan - Ground Floor





Centre Information

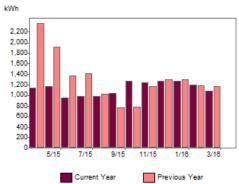
- Car parking there are no dedicated spaces, however there is some on-street parking nearby.
- Conservation status none

Energy & Water

HUMBERSTONE HAO 200 UPPINGHAM RD HG127032

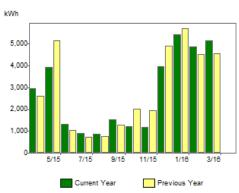
Period Ending: Mar 16
UPRN 4123

Electricity



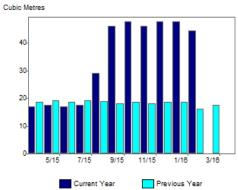
Month	kWh		£ Pounds	
	Current	Previous	Current	Previous
Apr	1,136	2,363	156.47	287.75
May	1,174	1,915	161.69	238.95
Jun	955	1,374	133.50	178.26
Jul	987	1,420	137.95	184.20
Aug	987	1,032	137.95	133.98
Sep	1,043	761	173.18	98.97
Oct	1,283	786	172.11	102.26
Nov	1,241	1,163	166.55	155.18
Dec	1,283	1,306	172.11	174.88
Jan	1,283	1,306	172.11	174.88
Feb	1,200	1,179	161.00	157.95
Mar	1,081	1,174	151.03	161.69
Period	13,653	15,779	1,895.63	2,048.95

Gas



Month	kWh		£ Pounds	
	Current	Previous	Current	Previous
Apr	2.959	2.600	87.57	90.12
May	3,941	5,117	109.21	164.01
Jun	1,336	1,047	53.19	50.99
Jul	898	731	44.76	43.83
Aug	891	790	44.59	45.34
Sep	1,542	1,304	57.55	57.47
Oct	1,243	2,042	52.05	76.88
Nov	1,203	1,976	50.38	74.40
Dec	3,969	4,895	109.80	158.00
Jan	5,428	5,680	151.17	179.25
Feb	4,850	4,521	136.15	145.40
Mar	5,131	4,561	144.31	148.94
Period	33,391	35,263	1,040.73	1,234.63

Water



Month	Cubic Metres		£ Pounds	
	Current	Previous	Current	Previous
Apr	17	19	82.36	86.12
May	18	19	85.11	88.99
Jun	17	19	82.36	86.12
Jul	18	19	85.11	88.99
Aug	29	19	112.39	88.59
Sep	46	18	150.56	85.03
Oct	48	19	155.58	87.86
Nov	46	18	150.56	85.03
Dec	48	19	155.58	87.86
Jan	48	19	155.58	87.86
Feb	44	17	145.54	78.30
Mar	-	18	-	85.11
Period	378	222	1,360.73	1,035.89